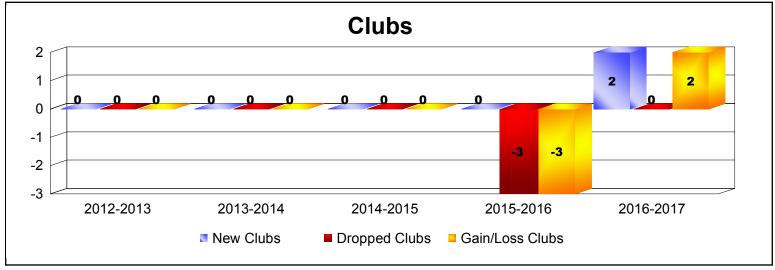
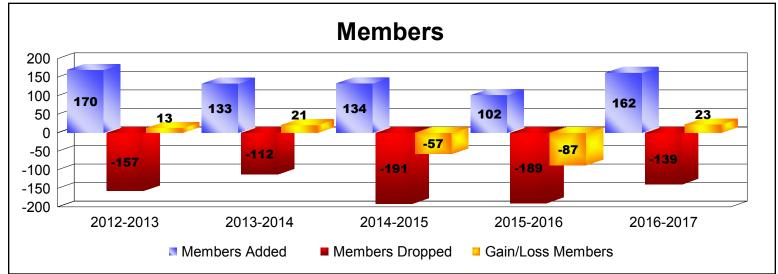
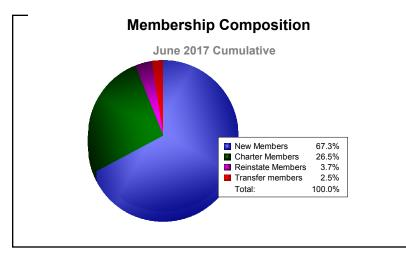
District 44 N

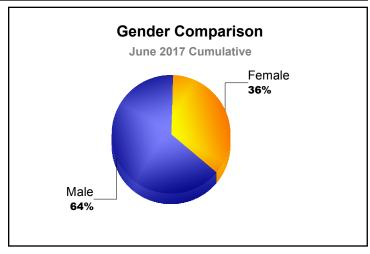
As of June 2017 Cumulative

Year	New Clubs	Dropped Clubs	Gain/ Loss Clubs	New Members	Charter Members	Reinstate Members	Transfer Members	Total Member Added	Total Members Dropped	Gain/ Loss Members
2012-2013	0	0	0	161	0	6	3	170	-157	13
2013-2014	0	0	0	124	1	5	3	133	-112	21
2014-2015	0	0	0	123	0	4	7	134	-191	-57
2015-2016	0	-3	-3	91	0	4	7	102	-189	-87
2016-2017	2	0	2	109	43	6	4	162	-139	23
Average	0	-1	0	122	9	5	5	140	-158	-17









MBR0065 Page 1 of 1 7/21/2017 12:48:51PM